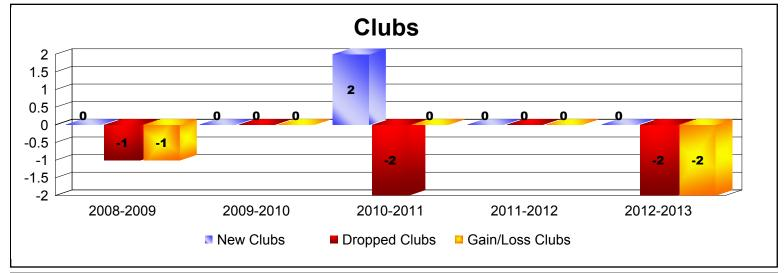
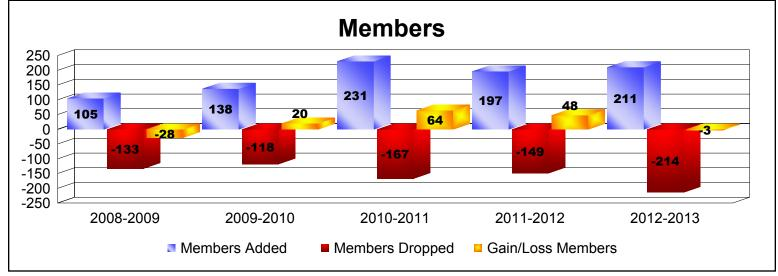
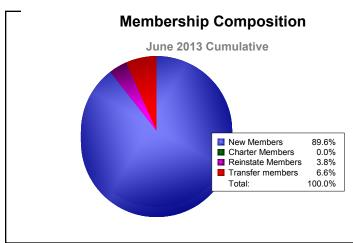
District 4 L4

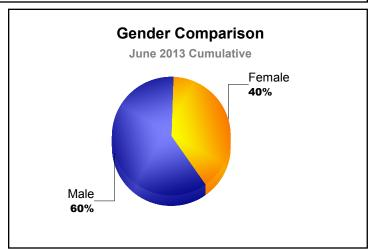
As of June 2013 Cumulative

Year	New Clubs	Dropped Clubs	Gain/ Loss Clubs	New Members	Charter Members	Reinstate Members	Transfer Members	Total Member Added	Total Members Dropped	Gain/ Loss Members
2008-2009	0	-1	-1	95	0	5	5	105	-133	-28
2009-2010	0	0	0	122	0	8	8	138	-118	20
2010-2011	2	-2	0	108	69	4	50	231	-167	64
2011-2012	0	0	0	182	0	3	12	197	-149	48
2012-2013	0	-2	-2	189	0	8	14	211	-214	-3
Average	0	-1	-1	139	14	6	18	176	-156	20









MBR0065 Page 1 of 1 9/12/2013 11:20:43AM